
## **REVISION CARDS - TREES TO MANUFACTURED PRODUCTS**

V.Ryan © 2000 - 2014

On behalf of The World Association of Technology Teachers

# W.A.T.T.



World Association of Technology Teachers

This exercise can be printed and used by teachers and students. It is recommended that you view the website (www.technologystudent.com) before attempting the design sheet.

THESE MATERIALS CAN BE PRINTED AND USED BY TEACHERS AND STUDENTS. THEY MUST NOT BE EDITED IN ANY WAY OR PLACED ON ANY OTHER MEDIA INCLUDING WEB SITES AND INTRANETS. NOT FOR COMMERCIAL USE. THIS WORK IS PROTECTED BY COPYRIGHT LAW. IT IS ILLEGAL TO DISPLAY THIS WORK ON ANY WEBSITE/MEDIA STORAGE OTHER THAN www.technologystudent.com

## **REVISION CARDS - TREES TO MANUFACTURED PRODUCTS**

V.Ryan © 2014 World Association of Technology Teachers

**BREAKING DOWN** 

/ ROUGH SAWING IN THE SAWMILL

In the sawmill, the logs are rough sawn

into boards, a process called

**SEASONING** 

At this early stage, the

much water and they

are allowed to dry out

for several months, in seasoning sheds. A quicker way is to dry

the wood in kilns.

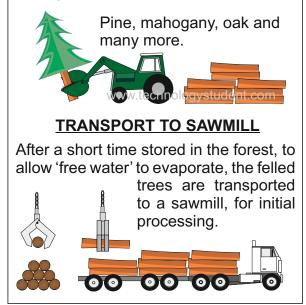
boards contain too

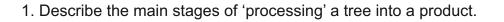
conversion.

echnologystudent.col

#### TREE FELLING

The first stage of converting natural wood to a product, is felling trees. Examples of natural woods are:

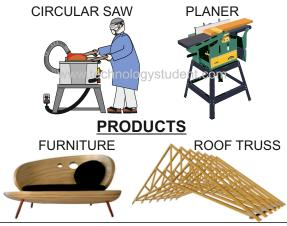




5 marks

#### **RESAWING TO ACCURATE SIZES**

Once the natural wood is seasoned, it is ready for machining and manufacturing, into products such as furniture. A circular saw may be used to cut the lengths and sections to accurate sizes. The wood is then planed to produce a smooth and accurate finish.



USEFUL LINK http://www.technologystudent.com/joints/joindex.htm

2. What is seasoning of natural wood and why is it necessary?

2 marks